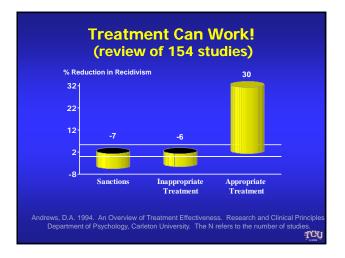


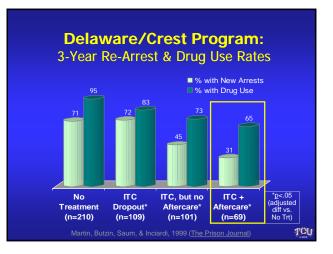
riminal Recidivism	in 3	Years
68% Re-arrested		

- +47% Convicted
- + 50% Re-incarcerated

Relapse to Drug Abuse in 3 Years + 95% Relapse

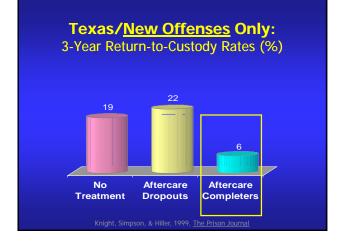






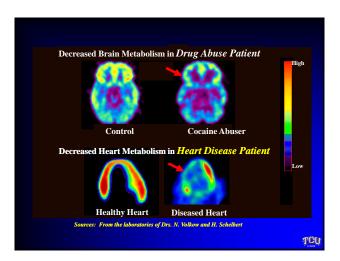




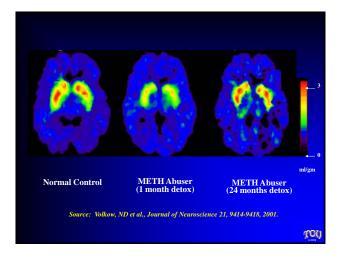




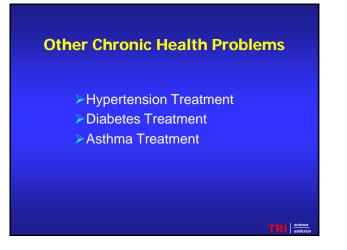




Illinois Department of Corrections; Springfield, IL 12/15/2009







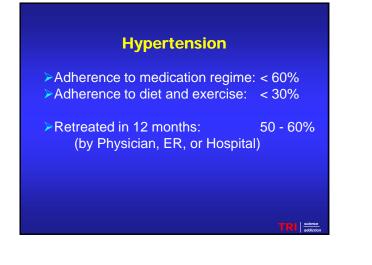
# **Common Characteristics**

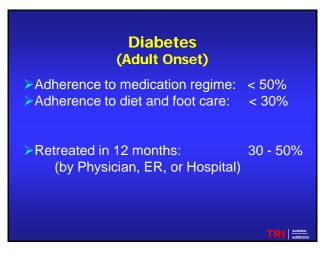
- Chronic Conditions
- Genetic Component
- >No Cures, but Effective Treatments

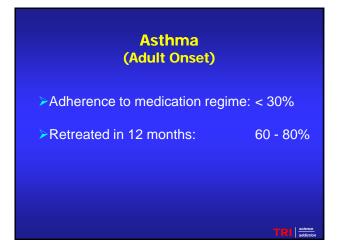
## TRI addiction

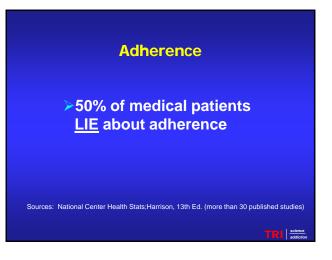
Genetic Component: Heritability Estimates				
Eye Color	1.00			
Asthma (adult only) Diabetes Type I Type II Hypertension	.3570 .7095 (males) .3050 (males) .2550 (males)			
Alcohol (dependence) Opiate (dependence)	.4060 .3550 (males) TRI   ####			

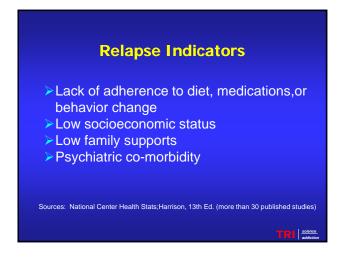


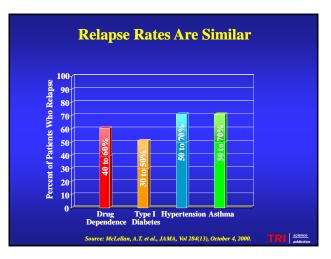


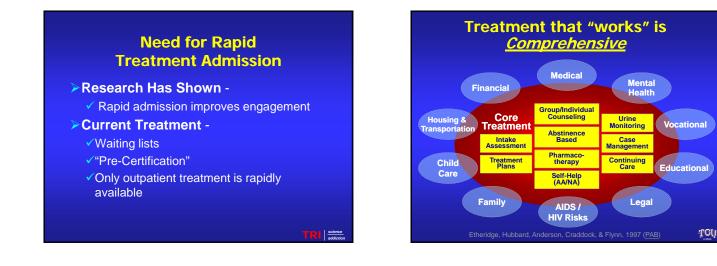















# **Retention Predicts Outcomes**

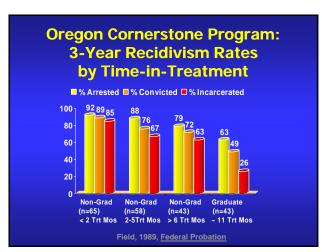
## Findings Consistent from National Studies

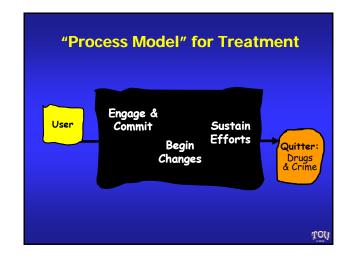
- 1970s (44,000 admissions in DARP)
- ✓1980s (11,000 admissions in TOPS)
- ✓1990s (10,000 admissions in DATOS)
- Also in England's NTORS (1990s)!
- Conclusions from Major Reviews
  - Institute of Medicine ('90, '96, & '98)

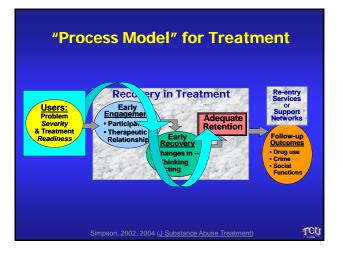
TCU

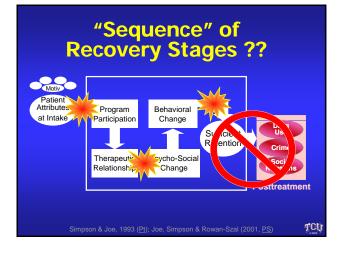


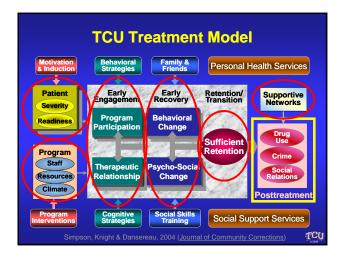


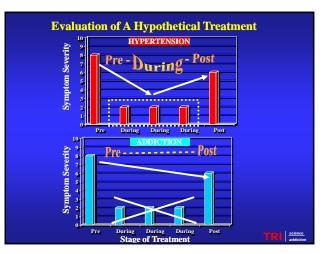


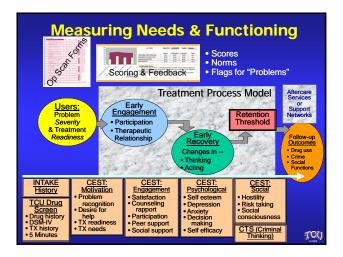
















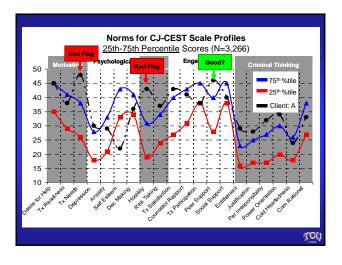


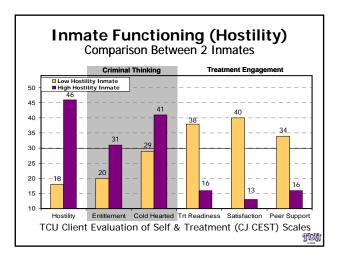


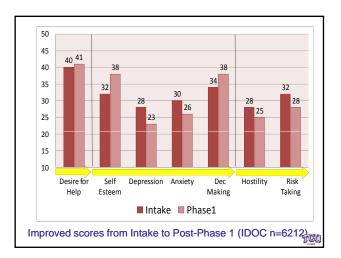
# CJ-Client Evaluation of Self and Treatment (CEST)

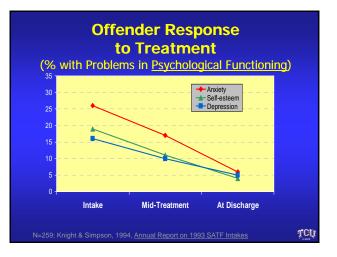
Treatment Needs/Motivation	Treatment Process Domains
Desire For Help	Treatment Participation
Treatment Readiness	Treatment Satisfaction
Treatment Needs Index	Counselor Rapport
External Pressures Index	Peer Support
Psychological Functioning	Social Support
Depression	Criminal Thinking Scales (CTS)
Anxiety	Entitlement
Self Esteem	Justification
Decision Making	Personal Irresponsibility
	Cold Heartedness
Social Functioning	Criminal Rationalization
Hostility	Power Orientation
Risk Taking	

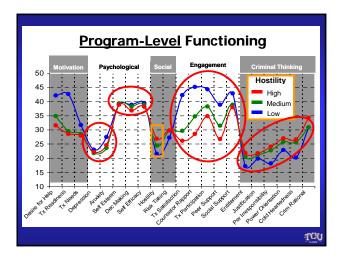
5-point Likert Scale (Strongly Agree – Strongly Disage
5 – 13 Items per Scale
30-45 Minutes (Self-Administration)
Community-based Version: Good Reliability and Valio
PIC RESULTS for CJ Version
Good Reliability (Internal Consistency)
Good Test-Retest Reliability
Predictive Validity?



















#### **TCU ADC** (Automatic Data Capture) Forms

Client Background, Family, Health, and Discharge Forms:

<u>Mental Trauma and PTSD Screen (TCU TRMAFORM)</u> 1. Based on US Veterans Administration PTSD civilian version (Weathers, Litz,

PTSD positive is a combination of a total score over 43 and 3 DSM-IV criteria.
 Re-Experiencing symptoms

b. Avoidance symptoms

<u>HIV/Hepatitis Risk Assessment (TCU HVHPFORM)</u> Contains 17 items focused on risks associated with sexual behavior and injection drug use as well as health concerns and related attitudes concerning disease risk.

<u>Discharge Form (TCU Discharge)</u> The Discharge Form documents dates and reasons for leaving treatment.

TCU

### **TCU ADC** (Automatic Data Capture) Forms

Client Drug Use and Crime Risk Forms:

<u>TCU Drug Screen II. (TCU DRUG SCREEN II)</u> The TCU Drug Screen is a self-administered, brief screen that identifies individuals with a history of heavy drug use or dependency (based on the DSM and the NIMH Diagnostic Interview Schedule) and who therefore should be eligible for treatment

Criminal History Risk Assessment (TCU CRHSFORM)

Contains 22 items focused on previous arrests, convictions, and incarcerations.

TCU Criminal Thinking Scales (TCU CTSFORM) 1. Entitlement – sense of ownership and privilege, misidentifying wants as

- needs. 2. Justification justify actions based on external circumstances or actions of
- others. 3. Power Orientation need for power, control, and retribution. 4. Cold Heartedness callousness and lack of emotional involvement in relationships.
- 5. Criminal Rationalization negative attitude toward the law and authority
- TCU figures. 6. Personal Irresponsibility – unwillingness to accept ownership for criminal actions.

## **TCU ADC** (Automatic Data Capture) Forms

Client Evaluation of Self and Treatment (CEST) Forms:

- <u>Treatment Needs and Motivation (TCU MOTFORM)</u> 1. Problem Recognition acknowledgment (or denial) of behavioral problems resulting from drug use. 2. Desire for Help – awareness of intrinsic need for change and interest in getting
  - help
- 3. Treatment Readiness accepting "action" in the form of specific commitments to
- Treatment Readiness accorning formal treatment.
  Treatment Needs (index) types of special needs clients believe they have.
  Pressures for Treatment (index) types of pressures experienced from external sources.
- Psychological Functioning (TCU PSYFORM)

- <u>'sychological Functioning (TCU PSYFORM)</u> 1. Depression feeling depressed, sad, lonely, or hopeless. 2. Anxiety feeling anxious, nervous, tense, sleepless, or fearful. 3. Self-Esteem having favorable impressions of oneself. 4. Decision Making having difficulty making decisions, considering consequences, or planning ahead. 5. Expectancy – likelihood of refraining from drug use within the next few months.

TCU

## **TCU ADC**

## (Automatic Data Capture) Forms

Client Evaluation of Self and Treatment (CEST) Forms:

#### Social Functioning (TCU SOCFORM)

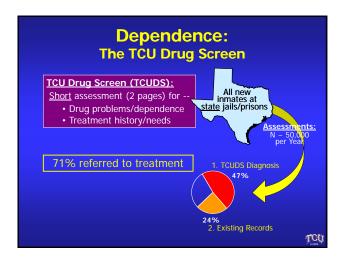
- Hostility having bad temper or tendency to intimidate, hurt, or fight with others.
  Risk-Taking enjoys taking chances, being dangerous, or having wild friends.
  Social Support having external support of family and friends.
  Social Desirability distortion of self-presentation for the purpose of socially
- desirable bias.

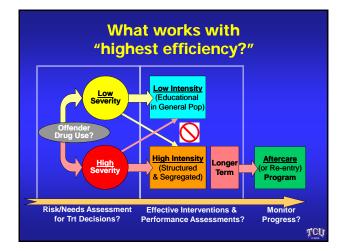
- <u>Treatment Engagement (TCU ENGFORM)</u> 1. Treatment Participation being involved and participating in treatment, talking about feelings. 2. Treatment Satisfaction satisfaction with the treatment program, services, and
- convenience.
  Counseling Rapport having a therapeutic and trusting relationship with counselor/staff.
- 4. Peer Support having supportive relationships with other clients in the program.

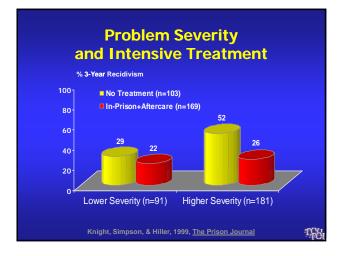
TCU

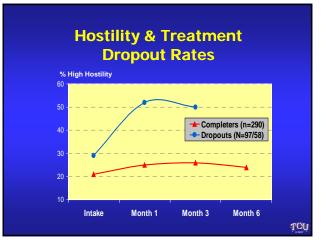






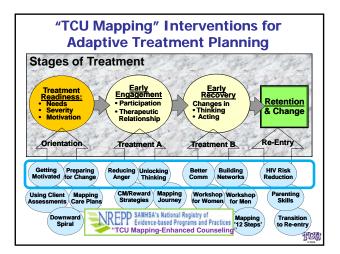


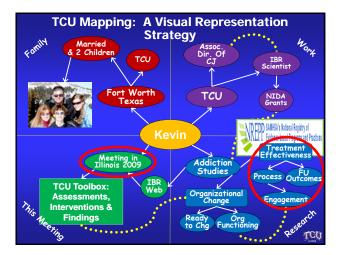




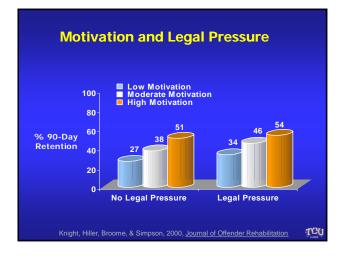
Illinois Department of Corrections; Springfield, IL 12/15/2009








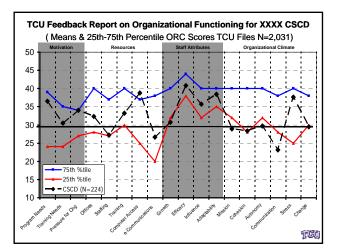




		Disagree Strongly (1)	Disagree (2)	Uncertain (3)	Agree (4)	Agree <u>Strongly</u> (5)
28.	Staff here all get along very well	O	ô	ô	٥	٥
	There is too much friction among staff members.		0	0	0	0
45.	The staff here work together effectively as a team.		0	0	0	0
	Staff here are always quick to help one another when needed.	0	0	0	0	0
61.	Mutual trust and cooperation among stat here are strong.		0	0	0	0
91.	Some staff members do not do their fair share of work.		0	0	0	0
50.	You have too many pressures to do your job effectively.	0	0	0	0	0
66.	The staff here often shows signs of stress and strain.	0	0	0	0	0
77.	You feel a lot of stress here	0	0	0	Ô	0
80.	The heavy workload reduces staff effectiveness.	0	0	0	0	0
97.	Staff frustration is common here	0	0	0	0	0







# **Organizational Functioning**

